

# **Riyadh** Conference

April 09, 2019, Mövenpick Hotel - Riyadh

## Welcome

Integration of Passive Fire Safety Code Requirements in Building Design using BIM, AR, VR and AI



# Active and Passive Fire Protections Systems.

Detection

Suppression





Active Components (Need trigger)

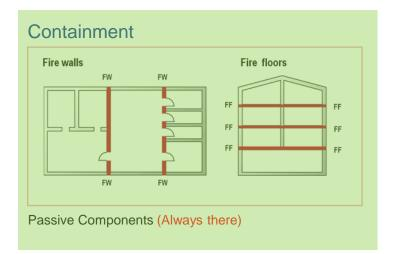
## **Active Fire Protection**

Is a group of systems that require some amount of action in order to work efficiently in the event of a fire. (Fire extinguisher, Sprinkler etc.)



**Riyadh** Conference

April 09, 2019, Mövenpick Hotel - Riyadh



## **Passive Fire Protection**

Is a group of systems that compartmentalize a building through the use of fire-resistance rated walls and floors, keeping the fire from spreading quickly and providing time to escape for people in the building. (<u>Dampers</u>, Fire Doors, Fire Sealants)

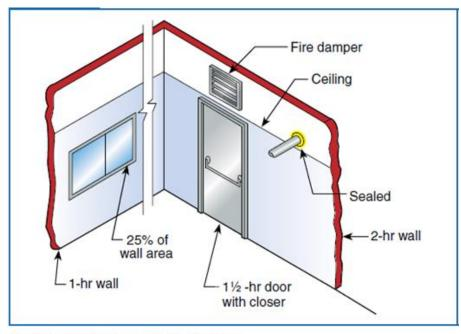
## Integration of **Passive Fire Safety Code Requirements** in Building Design using BIM

Integration of Passive Fire Safety Code Requirements in Building Design using BIM



# Safe Egress for tenants

Architects incorporate certain elements into their buildings that provide a protected path of travel from any point inside the building to a safe place outside or inside the building.






Safety Design in Buildings 🗂 🖵

Riyadh Conference

Typical penetrations of a fire barrier.





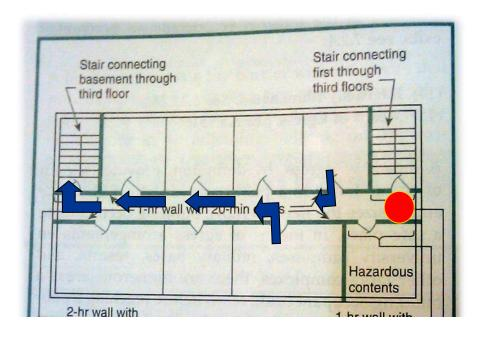
April 09, 2019, Mövenpick Hotel - Riyadh

# **Global Codes and Standards**

## **Goal of the Code**

A goal of this *Code* is to provide an environment for the occupants that is reasonably safe from fire by the following means:

- (1)\* Protection of occupants not intimate with the initial fire development
- (2) Improvement of the survivability of occupants intimate with the initial fire development



Safety Design in Buildings  $\int$ 

## **Riyadh Conference**

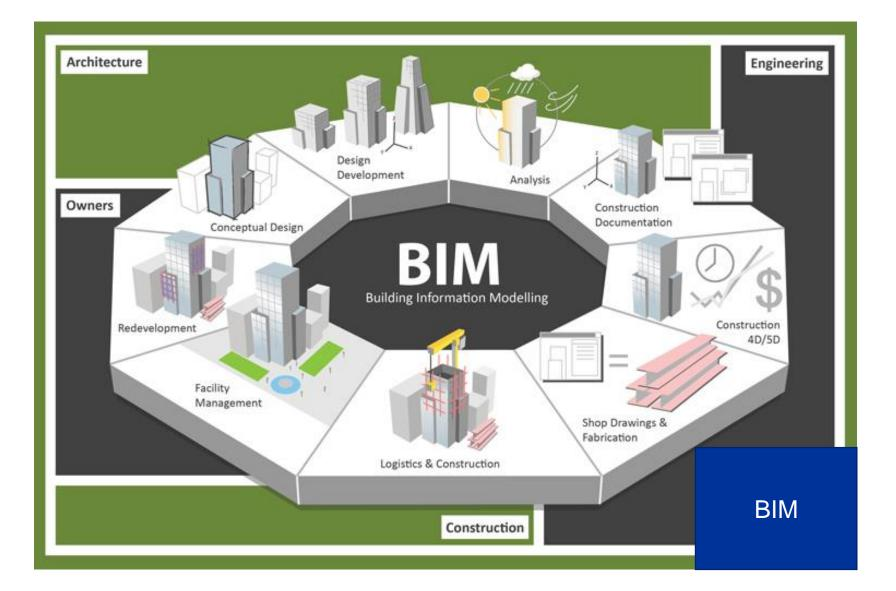
April 09, 2019, Mövenpick Hotel - Riyadh

## 4.5 Fundamental Requirements

- 1. Provide for adequate safety without dependence on any single safeguard.
- 2. Provide an appropriate degree of life safety considering the size, shape, and nature of the occupancy.
- Provide for backup or redundant egress arrangements.
- Ensure that the egress paths are clear, unobstructed, and unlocked.
- Ensure that the exits and egress routes are clearly marked to avoid confusion and provide the cues needed for their effective use.
- 6. Provide adequate lighting.
- Ensure prompt occupant response by providing early warning of fire.
- Ensure that required systems facilitate and enhance situation awareness.
- 9. Ensure the suitable enclosure of vertical openings.
- Ensure compliance with applicable installation standards.
- Maintain all required features in proper working order.

BIM





Integration of Passive Fire Safety Code Requirements in Building Design using BIM

# **BIM Definition**

- A 3D model of building X
- A software. X
- Building Information Management X
- Building Information Model X



Riyadh Conference

April 09, 2019, Mövenpick Hotel - Riyadh

# **BIM Definition**

- A 3D model of building X
- A software. X
- Building Information Management X
- Building Information Modeling



Riyadh Conference

April 09, 2019, Mövenpick Hotel - Riyadh

# **BIM Definition**

- A 3D model of building X
- A software. X
- Building Information Management X
- Building Information Modeling

## Several Software support BIM:



- ArchiCAD,
- Bentley Architecture,
- IDEA Architectural

and several others.



Riyadh Conference

April 09, 2019, Mövenpick Hotel - Riyadh



Safety Design in Buildings

## Riyadh Conference

April 09, 2019, Mövenpick Hotel - Riyadh

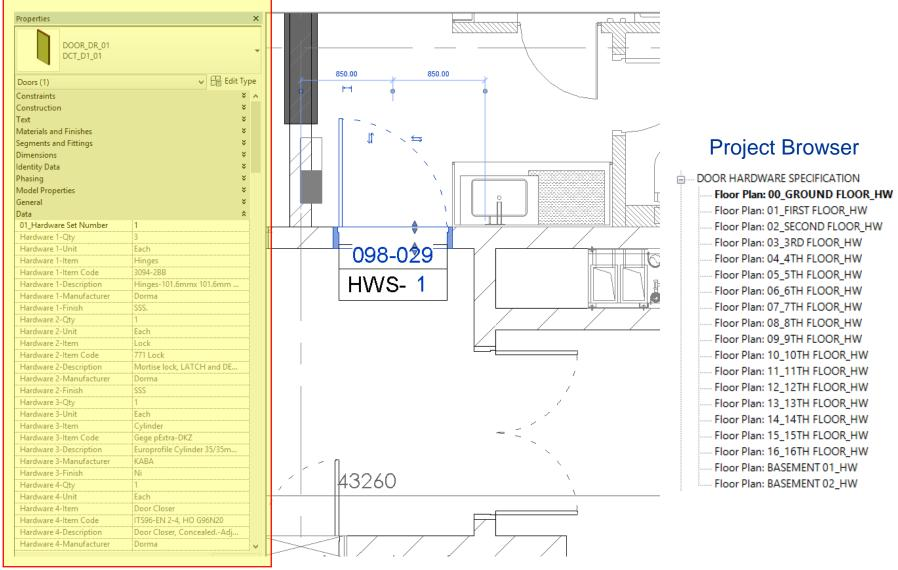


## **BIM – Products**



## **Riyadh Conference**

April 09, 2019, Mövenpick Hotel - Riyadh

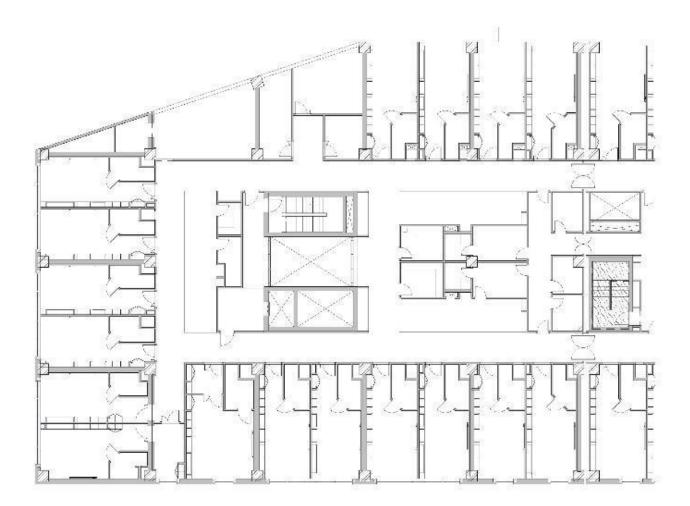



## Safety Design in Buildings **Riyadh Conference**

April 09, 2019, Mövenpick Hotel - Riyadh

## Compartmentation

NFPA 101, Life Safety Code – Ch. 8, Construction and Compartmentation, 8.2.2.2 Fire Compartments shall be formed with fire barriers.



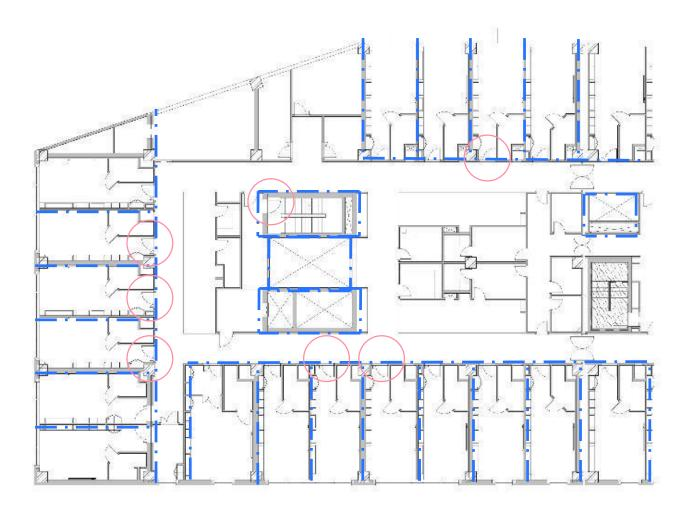



## Safety Design in Buildings **Riyadh Conference**

April 09, 2019, Mövenpick Hotel - Riyadh

## Compartmentation

NFPA 101, Life Safety Code – Ch. 8, Construction and Compartmentation, 8.2.2.2 Fire Compartments shall be formed with fire barriers.





## Compartmentation

Fire Rated doors to be Self Closing and Self Latching

**6.1.3 Operation of Doors.** All swinging doors shall be closed and latched at the time of fire.

#### 6.1.3.2 Self-Closing Doors.

**6.1.3.2.1** Self-closing doors shall swing easily and freely and shall be equipped with a closing device to cause the door to close and latch each time it is opened.

**6.1.3.2.2** The closing mechanism shall not have a hold-open feature.

### Rated Door Closer



### Rated Lock with Latch





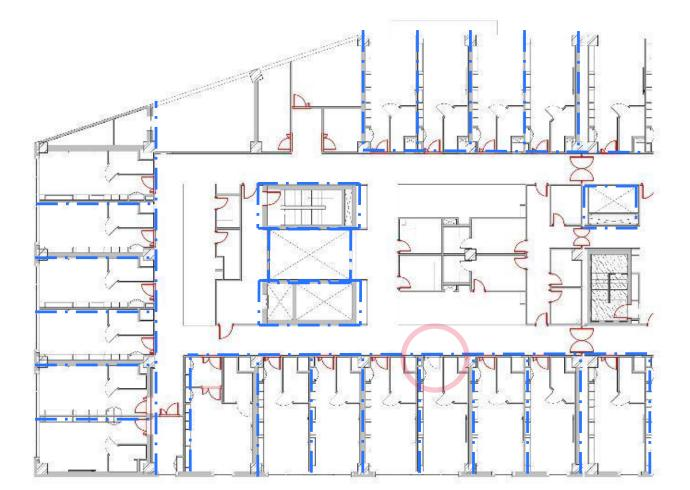


## Compartmentation

NFPA 101, Life Safety Code – Ch. 8, Construction and Compartmentation, 8.2.2.2 Fire Compartments shall be formed with fire barriers.

Safety Design in Buildings

**Riyadh Conference** 



Safety Design in Buildings



April 09, 2019, Mövenpick Hotel - Riyadh

# Occupant Load / Number of Exits

## **Occupant Load**

7.3.1.1.1 The total capacity of the means of egress for any story, balcony, tier, or other occupied space shall be sufficient for the occupant load thereof.

## Number of Exits

**7.4.1.2** The number of means of egress from any story or portion thereof, other than for existing buildings as permitted in Chapters 11 through 43, shall be as follows:

(1) Occupant load more than 500 but not more than 1000 — not less than 3

(2) Occupant load more than 1000 — not less than 4


## Health Care Occupancies

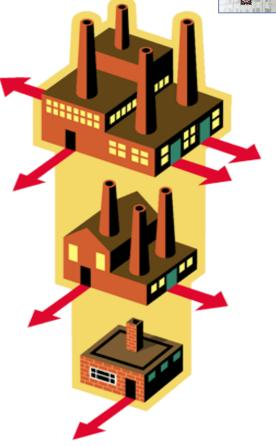
**18.2.4.1** Not less than two exits shall be provided on every story.

## **Storage Occupancies**

**42.2.4.1** The number of means of egress shall comply with any of the following:

 In low hazard storage occupancies, a single means of egress shall be permitted from any story or section.






Integration of Passive Fire Safety Code Requirements in Building Design using BIM

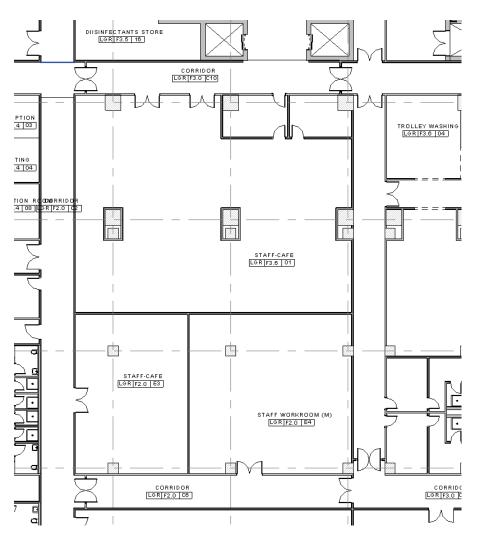
Safety Design in Buildings



Occupant Load / Number of Exits

April 09, 2019, Mövenpick Hotel - Riyadh



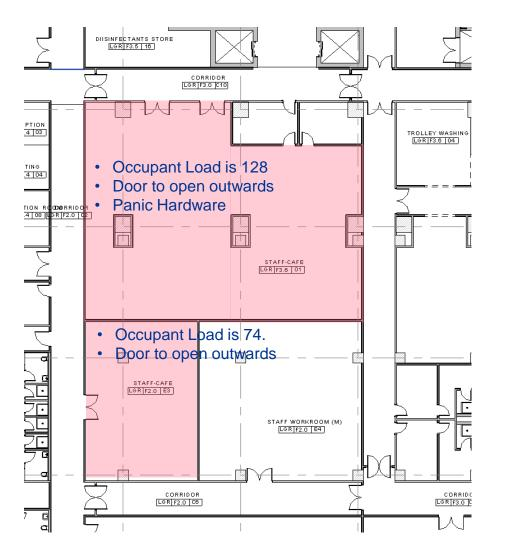





Safety Design in Buildings



# Occupant Load / Number of Exits





- Occupant Load
- Door to Open Outwards
- Panic Hardware
- Door Width
- Number of doors
- · Location of doors
- Common Path of Travel
- Travel Distance
- Compartmentation


Code Compliance  $\blacksquare$ 

## Egress


## Emergency Exit/Escape doors – Swing doors


**12.2.2.3** Any door in a required means of egress from an area having an occupant load of 100 or more persons shall be permitted to be provided with a latch or lock only if the latch or lock is panic hardware or fire exit hardware complying with 7.2.1.7, unless otherwise permitted by the following:



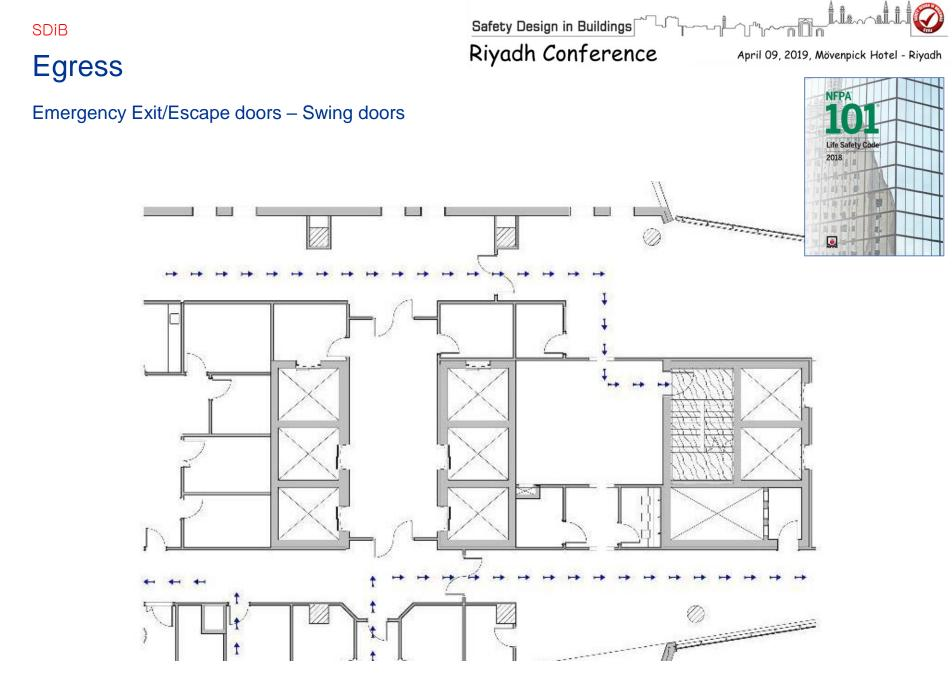


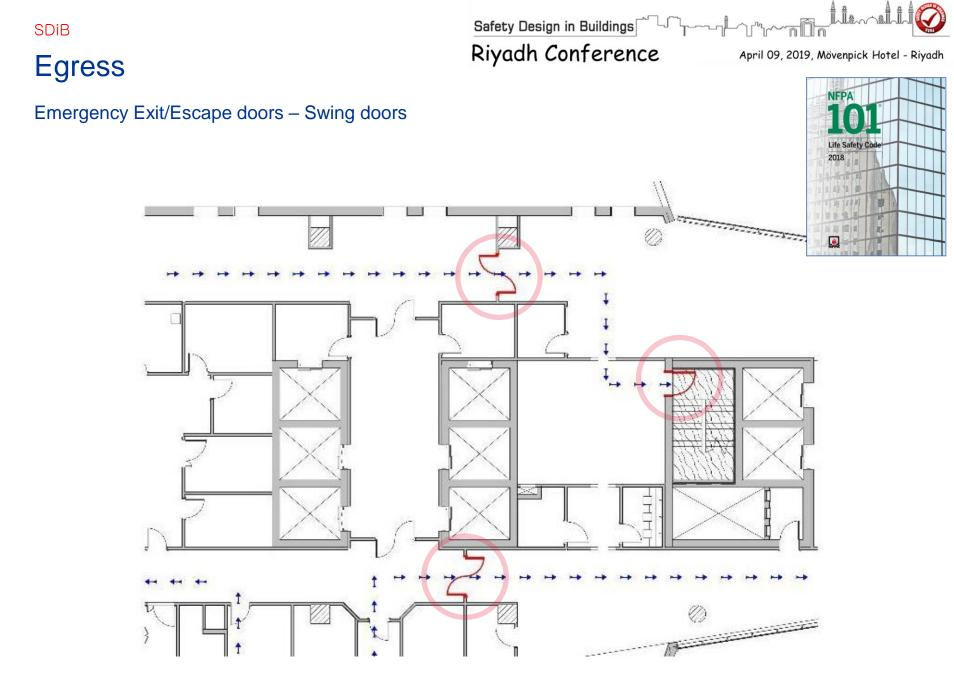
#### Chained Panic/Exit hardware for security.











## Egress

## Emergency Exit/Escape doors - Entrance Revolving doors


#### 7.2.1.10 Revolving Door Assemblies.

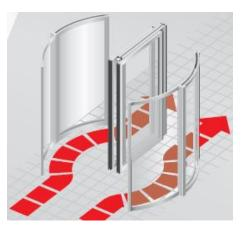
**7.2.1.10.1** Revolving door assemblies, whether used or not used in the means of egress, shall comply with the following:

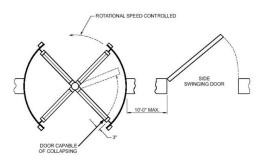
- Revolving door wings shall be capable of being collapsed into a book-fold position, unless they are existing revolving doors approved by the authority having jurisdiction.
- (2) When revolving door wings are collapsed into the book-fold position, the parallel egress paths formed shall provide an aggregate width of 36 in. (915 mm), unless they are approved existing revolving door assemblies.
- (6) Each revolving door assembly shall have a conforming side-hinged swinging door assembly in the same wall as the revolving door within 10 ft (3050 mm) of the revolving door, unless one of the following conditions applies:



April 09, 2019, Mövenpick Hotel - Riyadh



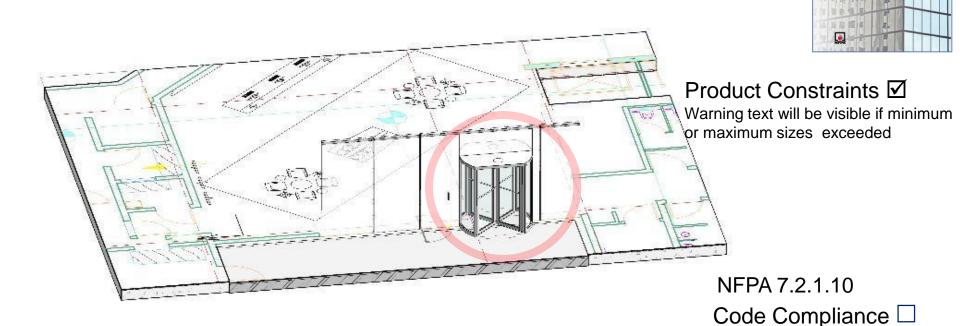




## Egress







Check as per NFPA 7.2.1.10


- 1. Capable of being Collapsed into book-fold position.
- 2. In book fold position Parallel Egress paths shall provide an width of 36 in.(915mm).
- 3. Should have a confirming Side-hinged swinging door assembly within 10ft (3050mm) from the revolving door.

Integration of Passive Fire Safety Code Requirements in Building Design using BIM

## Egress







Product Constraints Warning text will be visible if minimum or maximum sizes exceeded

> NFPA 7.2.1.10 Code Compliance ☑

## Egress

## Emergency Exit/Escape doors - Turnstiles

#### 7.2.1.11 Turnstiles.

**7.2.1.11.1.2** Where turnstiles are approved by the authority having jurisdiction and permitted in Chapters 11 through 43, each turnstile shall be credited for a capacity of 50 persons, provided that such turnstiles meet the following criteria:

- (1) They freewheel in the egress direction when primary power is lost, and freewheel in the direction of egress travel upon manual release by an employee assigned in the area.
- (2) They are not given credit for more than 50 percent of the required egress width.
- (3) They are not in excess of 39 in. (990 mm) in height and have a clear width of not less than  $16\frac{1}{2}$  in. (420 mm).

**7.2.1.11.2** Turnstiles exceeding 39 in. (990 mm) in height shall meet the requirements for revolving door assemblies in 7.2.1.10.




Safety Design in Buildings

**Riyadh Conference** 



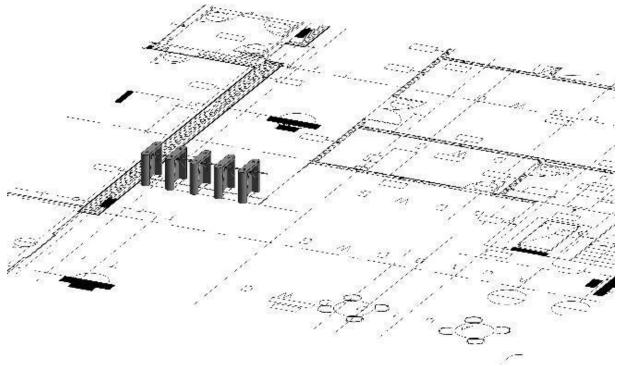
#### dormakaba 🞽

April 09, 2019, Mövenpick Hotel - Riyadh



## Egress

## Emergency Exit/Escape doors - Turnstiles



Safety Design in Buildings


**Riyadh Conference** 

Check the following Criteria as per NFPA 7.2.1.11

- 1. Freewheel in direction of egress when power is lost.
- 2. Freewheel in the direction of egress travel upon manual release.
- 3. Maximum height of 39 in (910mm) and Width not less than 16 1/2 in. (420mm)



April 09, 2019, Mövenpick Hotel - Riyadh



## Product Constraints ☑

Warning text will be visible if minimum or maximum sizes exceeded

NFPA 7.2.1.11 Code Compliance ☑

VR

# BIM to VR, AR, MR...



## Riyadh Conference

April 09, 2019, Mövenpick Hotel - Riyadh





Integration of Passive Fire Safety Code Requirements in Building Design using BIM



# **Riyadh Conference**

April 09, 2019, Mövenpick Hotel - Riyadh

# Thank you!

Integration of Passive Fire Safety Code Requirements in Building Design using BIM, AR, VR and AI

